

MEET THE 2023 JOURNALISM LEADERS

Hi, I'm Rose and I'm your journalism leader for 2023. I'm in 6JW and have a younger sister in grade 2. I've been at Derinya since grade 1 and I've been in the newspaper since last year. My favourite hobbies are dancing and drawing.

Hi Derinya! My name is Charlotte and i'm one of your Journalism captains for 2023!

I have two siblings and a cute and fluffy dog named 'Boston'. I'm in the class of 6JW this year and I have lots of exciting and joyful hobbies that I love to do with everyone! I love playing netball and going into the fresh water on a hot sunny day in my pool. I absolute love going to P.E and Art at school and I can't wait to make this newspaper excellent this year! If you ever see me in yard make sure to say hi! As one of your Journalism captains this year I hope you have a great time reading and having some fun with our

newspapers!



MEET THE NEWSPAPER TEAM!



Back row: Rose, Anya, Ellie, Milly, Lotte, Bo, Annabel, Charlotte

Front row: Juliette, Evelyn, Chia, Victoria Absent from the photo: Sophia, Lexi and Chloe.

WHAT'S INSIDE:

- **Prep Buddies**
- Little Bean Cafe
- **Colouring Competition**
- Derinya Fair
- Swimming Carnival
- Meet Our District Swimmers
- Gardening Club
- Ice-Cream in a Bag
- Creative Writing
- **Creative Writing Competition**
- **Puzzles Corner**
- Sanrio Characters
- Grade 4 Camp
- I See I Care

PREP BUDDIES



FRANKIE 5DW & IVY FSJ

Q1: What's your favourite part of having a buddy? Spending time with her.

Q2: Do you and your buddy have a handshake? No

Q3: What do you like doing with your buddy? Playing.

ATHENA 5DW & AUDREY FSW

Q1: What's your favourite part of having a buddy? Spending time with her.

Q2: Do you and your buddy have a handshake?

Q3: What do you like doing with your buddy? Planing in the sandpit.



JASMINE 5SD & BILLIE FKL

Q1: What's your favourite part of having a buddy? Spending time with her.

Q2: Do you and your buddy have a handshake?

Q3: What do you like doing with your buddy? Playing on the green playground.

WELCOME PICNIC













It was so great to see everyone at the Welcome Picnic. The drumming was amazing!!

LITTLE BEAN CAFE



Grade 6 students have loved baking and serving parents at The Little Bean Cafe. The cafe operates every Friday morning before assembly. Here are some of the cafe's secret recipes for you to try at home...



LEMON AND COCONUT SLICE

Ingredients

Biscuit base

- · 250g packet of gluten free plain arrowroot biscuits
- · 1 ½ cups of desiccated coconut
- · 1 tablespoon of lemon zest, approx. 1 large lemon
- · ¾ cup of condensed milk
- · 80g of melted butter
- \cdot 2 ½ tablespoons of freshly squeezed lemon juice, approx. 1 large lemon.

Lemon Icing

- · 2 cups of pure icing sugar
- · 60g of melted butter
- · 2 tablespoons of freshly squeezed lemon juice

MALTESER SLICE

Ingredients

- · 125g of Butter
- · 395g of sweetened condensed milk
- · 2tbs of cocoa powder
- · 250g of plain sweet biscuits
- · 2 cups (60g) rice bubbles
- · 280g of Maltesers
- · 200g of white chocolate
- · 2tbs of coconut oil

Method:

- 1- Line a 18cm x 28cm rectangular baking tray with baking paper.
- 2- Melt the butter, condensed milk, and cocoa in the microwave on 50% power until melted. Whisk until smooth.
- 3- Crush biscuits in a food processor.
- 4- Stir the crushed biscuits, rice bubbles and 1 cup of halved Maltesers (leave the rest for decorating the top of the slice) through the melted butter/ sweetened condensed milk and cocoa mixture. Mix until combined.
- 5- Press firmly into tray.
- 6- Melt the white chocolate and coconut oil in the microwave in 30 second bursts (50% power), stirring each time until smooth. Pour over slice.
- 7- Press the remaining Maltesers into the chocolate.

Method:

Biscuit base

- 1- Line a 9 x 9-inch square baking pan with baking paper or use a disposable foil baking pan.
- 2- In a food processor or with a rolling pin, crush up the biscuits to a crumb.
- 3- Pour crushed biscuits into a large mixing bowl.
- 4- Stir through desiccated coconut and lemon zest.
- 5- Pour in condensed milk, melted butter, and lemon juice. Mix until well combined.
- 6- Press mixture firmly into the lined pan using a spatula, wooden spoon, or your hands.
- 7- Place into the fridge to cool.

Lemon Icing

- 1-In a medium sized bowl, sift in icing sugar.
- 2- Pour in melted butter and lemon juice. Whisk until well combined and smooth.
- 3-Spread icing over biscuit base.
- 4-Refigerate for at least 1 hour or until the icing has set.



COLOURING COMPETITION

IMAGE DRAWN BY RYDER LEEVES



Head to 6SG to collect a copy of your poster to colour in. All entries must be submitted to the Journalism captains, Charlotte and Rose, by May 4th. The winner will be announced at assembly.

DERINYA FAIR

















DERINYA FAIR















IN THE LOOP DERINYA FAIR ADMIT ONE



ICE-CREAM IN A BAG

HOW TO MAKE ICE-CREAM IN A BAG BY ANYA DALTON

YOU NEED:

- 1 TABLESPOON OF SUGAR
- 1 CUP OF MILK
- 1 TEASPOON OF VANILLA ESSENCE
- 6 TABLESPOONS OF ROCK SALT
- 2 CUPS OF ICE
- 4 LITRE ZIP LOCK BAG
- 1 LITRE ZIP LOCK BAG

WHAT TO DO:

- 1. HALF FILL THE 4 LITRE ZIP LOCK BAG WITH ICE (ABOUT 2 CUPS).
- 2. ADD THE SALT AND SEAL THE BAG.
- 3. POUR THE SUGAR, MILK AND VANILLA ESSENCE INTO THE 1 LITRE ZIP LOCK BAG AND SEAL SECURELY.
- 4. OPEN THE LARGE ZIP LOCK BAG AND PLACE THE SMALLER BAG INSIDE. SEAL THE LARGE BAG.
- 5. SHAKE AND ROCK THE LARGE BAG FOR 10 TO 15 MINUTES. IT MAY HELP TO WEAR GLOVES OR WRAP A TEA TOWEL AROUND THE BAG TO PROTECT YOUR HANDS FROM THE COLD.
- 6. AFTER ENOUGH SHAKING, THE MIXTURE IN THE SMALL BAG WILL BECOME ICE CREAM AND IS READY TO EAT. ENJOY!

WHY IS IT SO? V

WHEN SALT IS ADDED IT LOWERS THE FREEZING POINT OF THE ICE. THUS, IT TAKES MORE ENERGY TO BE ABSORBED FROM THE SURROUNDING ENVIRONMENT FOR THE ICE TO MELT. THIS EFFECTIVELY MAKES THE ICE COLDER THAN IT NORMALLY IS AND FREEZES THE ICE CREAM MIXTURE MORE EFFICIENTLY. LARGER CRYSTALS OF SALT, LIKE ROCK SALT OR ICE CREAM SALT, TAKE MORE TIME TO DISSOLVE IN THE WATER AROUND THE ICE AND ALLOWS FOR EVEN MORE COOLING OF THE ICE



SWIMMING CARNIVAL

BY ROSE TAYLOR

The day started off quite a windy as we got on the buses but by the time we got to the Pines Pool the clouds had cleared away and the sun was shining. There were people everywhere trying to find a place to put their bags. The whole venue was in chaos. Eventually Mr Runchey got everyone to listen and told us how the races would work. Grade 6 Girls, Grade 6 Boys, Grade 5 Girls etc. After we got through breaststroke the noodle races began. By that time I was already losing my voice from all that cheering. Halfway through the noodle races Mr Runchey ordered a cleanup. After all the races had finished it took us an additional 10 minutes before we could get on the buses. Though Saturn ended up winning I think everyone had a fun time. Overall we had an awesome day at the Swimming Carnival.















MEET SOME OF OUR DISTRICT SWIMMERS



JASMINE CHESTER 6JW



Q1- What made you start swimming?

My mum put me in swimming because I had asthma so she wanted to build up my breathing skills and so I will learn how to swim.

Q2- What did you learn in district?

I learnt teamwork and how to communicate properly and control my breathing.

Q3- Why do you like swimming? It makes me feel free like an excited fish!

Q4- What was your favourite part about district swimming?

I loved singing 'Wheels on the Bus' on the way home and hearing people cheering my name.





LUCY ULYATT 6TG

Q1- What made you start swimming?

I moved houses and I couldn't find a sport I loved so I started swimming for fun!

Q2- What did you learn in district swimming?

I learnt teamwork and that Toorak is super duper fast!

Q3- Why do you like swimming?

Swimming is really fun and also very competitive and I love being in competitive sports.



LUCAS BURDACK



Q1- What made you start swimming?

I've always loved swimming and I've been doing it for a really long time. Then in year four I did the swimming carnival and I realised I was really good at it, so I kept practising more and more!

Q2- What did you learn in district swimming?

I learnt how to do the strokes better because it's a bit different than what I'm used to. I also learnt how to like cheer for everyone else.

Q3- Why do you like swimming?


It gives me like a sense of relief from my day and I get to go through the water and it's just a nice feeling.

Q4- What was your favourite part about district swimming?

I loved when everyone cheered for me when I was doing the backstroke and butterfly. I also loved getting ribbons, that was really fun!



MEET SOME OF OUR DISTRICT SWIMMERS



BEN W YEAR 5

Q1- What made you start swimming?

I started swimming because I find it entertaining in many different ways.

Q2- What did you learn in district swimming?

I learnt that being a good sport will get you far in swimming.

Q3- Why do you like swimming?

It's very entertaining and fun to do.

Q4- What was your favourite part about district swimming? My favourite part was when I got my ribbon for third place.

TAYLOR DENNIS YEAR 5

Q1- What made you start swimming?

I started swimming because I love swimming and I just like being in the pool and supporting my school.

Q2- What did you learn in district swimming?

That I can rely on myself much more and challenge myself.

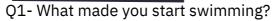
Q3- Why do you like swimming?

I like getting in the pool and challenging myself!

Q4- What was your favourite part about district swimming?

I like to go hang out with my friends and support my school and go against other schools.





I started swimming lessons and I really started to loved it.

Q2- What did you learn in district swimming?

I learnt how to work as a team with my teammates.

Q3- Why do you like swimming?

I like swimming because I do get to swim with my friends.

Q4- What was your favourite part about district swimming?

My favourite part was doing the relay with my friends.



BYRON CALLAHAN

Q1-What made you start swimming?

I started swimming and really liked it.

Q2-What did you learn in districts swimming?

🕰 It's not all about winning!



Q3-Why do you like swimming

Swimming keeps you fit and it's very fun.

Q4-What was your favourite part about district swimming? Competing for my school 'Derinya'.







GARDENING CLUB

















CREATIVE WRITING



Fox Ending - By Sophia M Grade 6

A sour gust of wind wakes dog up sleeping softly in the bushes. Dog takes a look around, wanting to start another great day with his best friend, but then dog realises, Magpie and Fox are gone. The gust of wind hit Dog hard, the sickly sour smell of Magpie and Fox leaving Dog made it feel like he was suffocating in loneliness.


Dog wanders around , wondering what on earth had happened to them. Did Fox run away and eat Magpie? Did Magpie and Fox try to fly and ran away? Was Dog not good enough for Magpie...?

Maybe Fox was a better flyer... Maybe Magpie is Fox's eyes and Fox is Magpie's wings...

No, Magpie needs me! I have to go and save her from whatever trouble she has got into.

Dog runs through the forest and comes upon some tracks, Fox tracks. Dog follows the tracks, through the shrub, through the woodlands and finally through the excruciatingly hot desert. Dog is starting to lose hope that maybe Magpie has died, but Dog can't lose hope, he would never, even if Magpie is dead he still must find her body. Dog doesn't want to lose magpie in any kind of way, but then in the distance Dog sees a little white and black figure jiggity - hopping down the dry road.

Magpie and Dog were finally reunited.



Fox Ending By Indigo Grade 6

Magpie begins the long journey home.
Stumble, trip! Big tree roots line the sandy desert. The ground is cracked almost as if the desert is in the longest drought that the world has ever heard of. The sun shines overhead. It becomes hotter and hotter, no water, food or forest in site.

Magpie keeps pushing on, walking further and further until... she realised she had been walking the wrong way. Now she was further away from Dog, now she was closer to death. The sun grew hotter.

Magpie was too weak to walk. She collapsed with a thud, smashing her head on the rocky-sand. She lay there unable to move as she can feel the sun cooking her. Her life flashed before her eyes! Then everything became silent, and peaceful. Magpie thought of Dog and the wonderful life she had had. Then she gently closed her eyes and fell asleep for eternity.

IN THELOOP TERM 2 CREATIVE WRITING COMPETITION



WRITING COMPETITION INSTRUCTIONS: Write a one paragraph long story about the picture below. All entries must be submitted to the Journalism captains, Charlotte and Rose, by May 4th. The winner will be announced at assembly.





GRADE 4 CAMP










Look at how much fun the Grade 4s had at The Ranch camp.....



GRADE 4 CAMP










Look at how much fun the Grade 4s had at The Ranch camp.....





PUZZLE CORNER



NCRMMB J H U N I N D O F T S M H Q CYYDCIFCKKUAFISHBJAT J N D K S W O L I R Z S G F P F Y B L N ZDORUTKPYVOAPMBWLFOX J J M Z N S Y B K N Z J H R K J C S J D EXBUDGIEPPUJZETYAZKD BHRLIOIRSQUÍRRELZSUO AMILOAIICDNLWGJERGG TTALKALGPAWZDODJBOIJ TUIHWRXXBTMJJBEWRCRX EKLGMXLPMXWCOWCHATVU RMSGEEACCTAMSTEOPOYK FDXDHRDZLGUHAJXRI LAYDCBYLIIVRSTJSGUWZ Y J D C B O B I O R O K L Q K E I S V S DGOAQGUDNALSMYOFOFLT YHHWUMGUMFYTHUKHKVAH DONKEYDRBFHYACKXTQJP FRACJJHFSEMOVCJIURLA BQJRSMSHOTTERPQWCGUG





Butterfly Ladybug Donkey Horse

Pig

Squirrel Octopus Otter Tiger

Giraffe Fish Budgie Lion Zebra Dog Fox Cat



SUDOKU

RIDDLE TIME!

The more there is, the less you see. What am I?



I have many faces, expressions, emotions, and I am usually right at your fingertips. What am I?

I am worried for the calendar, it's days are numbered.

Why does Peter Pan always fly? Because he Neverlands.

	7			8			
				9	7	4	
8	4		2			6	
1				6			
3	9					8	5
			თ				1
	2			4		9	3
	5	8	1				
			5			1	





I SEA, I CARE

BY

EBONY MORGAN-HAWKEN

On Tuesday the 14th of March, the 'I Sea I Care' leaders went out on a boat in Sorrento with other 'I Sea I Care' leaders from different schools. When we arrived at Sorrento, there was a pier where we got changed into our wetsuits and flippers. After that, we hopped onto a big boat, which had snacks and snorkels. The schools were split into 4 groups. Derinya was last to get into the water, but we got to swim with the dolphins the most. The dolphins were swimming a metre below us. The dolphins swam in packs of 5 or 7. The dolphins were fun, but the seals were my favourite. When we went swimming with the seals, the water was about 5m deep. It stunk like seal poop, but we couldn't smell it through our snorkels. In the water we did duck dives and swam super-fast with our flippers. We learnt how it was illegal to go closer than 2 metres to the dolphins with a boat or a jet-ski. We also discovered that dolphins like the waves that boats make with their motors.









SANRIO CHARACTERS

BY ANNABEL

CINNAMOROLL

This very loveable puppy goes by the name of Cinnamoroll, here are some quick facts about Cinnamoroll!

Birthday: 6th of March

Species: Dog

Zodiac Sign: Cinnamoroll is a Pisces but

represents the Leo zodiac Fav Treat: Cinnamon Rolls

Fun Fact: Can float because his ears are so big they let him fly all over the place





MY MELODY

This adorable bunny loves the cute pink hood that her grandma made her, doesn't she just look charming.

Birthday: 18th of January

Species: Bunny

Zodiac Sign: My Melody is a Capricorn but represents a

Cancer

Fav thing to do: Bake cookies

Fun Fact: My Melody was born in the Mariland Forest



POMPOMPURIN

Don't you just find him so cute with his little brown

beret on his little cute head?

Birthday: 16th of April Species: Golden Retriever

Zodiac Sign: Is Aries but represents a Virgo

Nickname: Purin

Fun Fact: Loves to eat cream caramel pudding

SUMMER LIGHTENING PREM



BY EVIE THWAITES AND OLIVIA SMITH

On the 31st of March the year 6s represented Derinya playing a variety of different sports. There were 5 different sports to participate in. They were all very enjoyable and everyone had a smile on their dial. The scores were so close, all the schools were very polite, and it was so much fun socializing with heaps of other students. Every school had different skills and techniques. We all learnt something new to help us improve.

Overall, everyone had a fun day, and we enjoyed every second of it. We can't wait for the next sport opportunity in Term 2.





















HAVE A LAUGH







A: TWEETMENT



Q: WHAT DO YOU CALL A HORSE THAT LIVES NEXT DOOR?

A: A NEIGH-BOR





Q: WHO STOLE THE SOAP?

A: THE ROBBER DUCKY.



Q: WHAT IS AN ELEPHANTS FAVOURITE SPORT?

A: SQUASH!



Q: WHAT DISEASE IS A HORSE SCARED OF GETTING?

1. w)

A: HAY FEVER

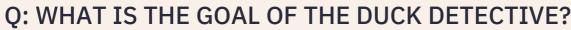


Q: WHY IS AN ELEPHANT SO WRINKLED?

A: HAVE YOU EVER TRIED TO IRON ONE?



A: BECAUSE IF IT LIFTED UP TWO IT WOULD FALL OVER



A: TO QUACK THE CASE!















GRIP CONFERENCE

JACQUELINE HUGHES

On Tuesday the 28th, Year 6 and the SVT went to the Melbourne Convention Centre for the GRIP conference. The GRIP conference teaches kids how to be a good GRIP stands for leader. generosity, responsibility, integrity, and people, which are their values. I enjoyed all my experience. The team made it so fun and engaged us with many fun games. My favourite part was the gymnastics with Mr. Popadopalus. I learnt so much. We learnt about the 4 H's, Hear other experiences, Help with the little things, Happiness and Humility and then spotted them in movie characters. We also learnt about the types of groups we impact. The types of groups we impact the most are the people who look up to us, people who are left out a lot and people who are like minded. Us as leaders need to put others first. Finally, when you have an idea, write it down and











